

EXTERIOR LED WALL LIGHT

Product Features

- · Exterior single and twin wall lights with adjustable LED heads
- · Die-cast aluminium housing for increased durability
- · Suitable for use and ambient, decorative or security lighting
- · PIR option available for twin head version











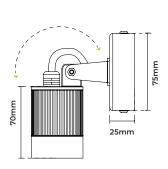




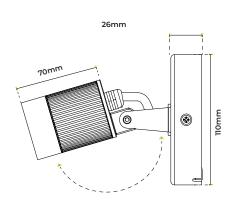
CAT NO.	TYPE	LUMINAIRE LUMENS	WATTAGE	
LEXWS4B40	Single Head	360	5W	
LEXWT7B40	Twin Head	720	10W	
LEXWT7B40P	Twin Head PIR	720	10W	

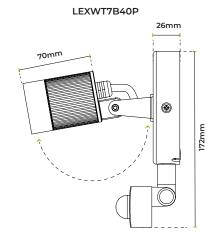
Product Drawing

LEXWS4B40



LEXWT7B40





CAT NO.	WEIGHT (kg)	EFFICACY (Llm/cW)	CRI	FREQUENCY (Hz)	IK RATING	TEMP RANGE (°C)	AMBIENT TEMP RATED LIFE (°C)	L/B RATED LIFE
LEXWS4B40	0.4	72	>80	50-60	IK04	0 to +25	25	L70/B50
LEXWT7B40	0.77	72	>80	50-60	IK04	0 to +25	25	L70/B50
LEXWT7B40P	0.8	72	>80	50-60	IK04	0 to +25	25	L70/B50





STANDARD	DESCRIPTION				
EN 60598-1	Luminaires – General requirements				
EN 60598-2-1	Luminaires – Fixed general purpose				
EN 61000-3-2	Electromagnetic compatibility (EMC) – Part 3-2: Limits - for harmonic current emissions				
EN 61000-3-3	Limits - Limitation of voltage changes, voltage fluctuations and flicker in public low-voltage supply systems, for equipment with rated current ≤ 16 A per phase and not subject to conditional connection				
EN 61547	Equipment for general lighting purposes – EMC immunity requirements				
EN 55015	Limits and methods of measurement of radio disturbance characteristics of electrical lighting and similar equipment				

