

## ENVIRONMENTAL SUSTAINABILITY

All of our composite decking, cladding and fencing materials are made using a mixture of reclaimed timber fibres, recycled HDPE and environmentally sustainable bonding agents and dyes to create high quality products that replicate the characteristics of timber without any of the drawbacks; like rotting, warping, drastic colour fading, ongoing maintenance etc.

The use of recycled HDPE plastics help aid in the battle to reduce landfill and ocean plastics but also reducing our carbon footprint.

Look for our FSC® throughout the brochure. responsible forestry









#### CONTENTS

| 4 CLARITY COMPOSITE DECKING         | 4  |
|-------------------------------------|----|
| 2 FORMA COMPOSITE DECKING           | 12 |
| 2 NEW LINEA COMPOSITE DECKING       | 22 |
| GRANDE COMPOSITE DECKING            | 30 |
| FORMA COMPOSITE PANEL CLADDING      | 36 |
| FORMA COMPOSITE SLATTED CLADDING    | 46 |
| 3 CLARITY COMPOSITE FENCING & GATES | 58 |
| BALUSTRADE SYSTEMS                  | 66 |
| PEDESTAL SYSTEMS                    | 80 |
| FORTE TIMBER FREE SUBSTRUCTURES     | 78 |
| OUTDOOR KITCHENS                    | 80 |
| 4 NEW BIN STORAGI                   | 84 |
|                                     |    |





MIDNIGHT Forma Composite Slatted Cladding



Ecoscape Clarity® composite decking is a long lasting, low maintenance alternative to timber decking. Made up of recycled high density polyethylene plastic and reclaimed wood fibres. This unique makeup draws on the durability of synthetic products whilst maintaining the natural look and malleability of timber without any of its notable drawbacks.

This attractive and sustainable composite decking board is available in 4 beautiful colours and has a dual surface finish meaning the board can be laid either side up to achieve a different aesthetic.

Our Clarity® boards have also been independently tested to BS 7976-2:2002 and are slip resistant in both wet and dry conditions, making family safety one of its most attractive selling points.






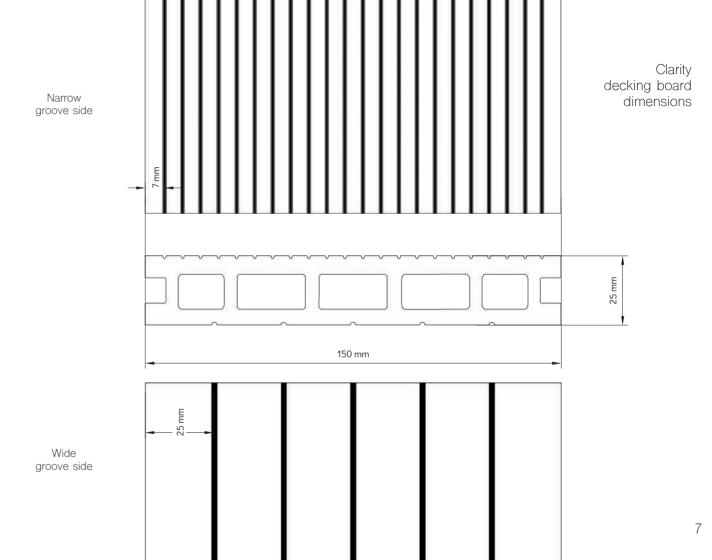
Clarity® boards are dual sided with wide grooves on one side and narrower grooves on the other.



Our T-Clip fixing system is engineered for quick and easy installation whilst maintaining a high quality finish. The clips space decking boards evenly allowing for expansion and contraction with temperature fluctuation.







#### CLARITY® COMPOSITE DECKING

## FSC www.fsc.org

#### Walnut

25mm x 150mm x 3000mm 25mm x 150mm x 4800mm





#### Autumn

25mm x 150mm x 3000mm 25mm x 150mm x 4800mm



\* 10% discount on Autumn and Walnut 4.8m lengths ONLY. Applied in addition to standard discount for merchant customers.

NOTE: Lighter Clarity boards will show greater colour settling due to smaller quantities of dye and greater UV exposure to the natural wood fibres. After 3 months of UV exposure colour remains consistent.



GRAPHITE
Clarity Composite Decking

#### Charcoal

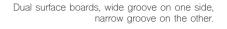
25mm x 150mm x 3000mm 25mm x 150mm x 4800mm



#### Graphite

25mm x 150mm x 3000mm 25mm x 150mm x 4800mm







Request free samples at www.ecoscape.co.uk

#### CLARITY® COMPOSITE DECKING ACCESSORIES

Angle Trim 42mm x 42mm x 3000mm



Flat Fascia Trim 15mm x 150mm x 3000mm



Solid Edge Board 25mm x 150mm x 3000mm



Hidden T- Clip Fixings 250pcs, incl screws & 1 drill bit



Locking Clip Fixings 50pcs, incl screws



Start/Finish Clips 50pcs



Colour Coded Screws 63mm/40mm





Environmentally conscious design using 95% ethically sourced materials

Slip resistant surface

Low maintenance - no need to paint, stain or seal

Does not rot, warp or splinter

Natural looking without many of the drawbacks of timber

Easy installation system with invisible fixings

Extensive 20 year warranty





FLINT Forma Composite Decking




Forma® composite decking is our premium composite with a durable polymer outer shell encapsulating the board. This capping forms an impermeable layer that protects from scratching, staining and fading making it the ultimate carefree, low maintenance flooring.

Available in six beautiful colours this stylish and sustainable decking board can instantly elevate any project into a luxury space.

The T-Clip fixing system allows boards to move freely with expansion and contraction preventing any buckling, twisting or warping. This clip is also conveniently hidden in the grooves of the decking board so there are no visible fixings through the top of the decking.



Our Locking Clip is similar to the T-Clip but with serrated teeth which locks the board in place. This ensures even expansion or contraction during hot or cold weather but prevents the board from sliding.



Woodgrain side 150 mm Grooved side



Forma

decking board

dimensions

#### FORMA® COMPOSITE DECKING



#### Havana

25mm x 150mm x 3000mm 25mm x 150mm x 4800mm





### Silver Birch

25mm x 150mm x 3000mm 25mm x 150mm x 4800mm





25mm x 150mm x 3000mm 25mm x 150mm x 4800mm





25mm x 150mm x 3000mm 25mm x 150mm x 4800mm



#### Spiced Oak

25mm x 150mm x 3000mm 25mm x 150mm x 4800mm







Midnight

25mm x 150mm x 3000mm 25mm x 150mm x 4800mm



#### FORMA® COMPOSITE DECKING ACCESSORIES

Angle Trim 40mm x 40mm x 3000mm



Flat Fascia Trim 10mm x 150mm x 3000mm



Solid Edge Trim 25mm x 150mm x 3000mm



Hidden Screws & Composite Plugs



Hidden T- Clip Fixings 250pcs, incl screws & 1 drill bit



Locking Clip Fixings 50pcs, incl screws



Start/Finish Clips 50pcs



Colour Coded Screws 63mm/40mm



# BENEFITS OF FORMA® DECKING

Environmentally conscious design using 95% ethically sourced materials

Durable capping for UV and stain resistance

Low maintenance - no need to paint, stain or seal

Does not rot, warp or splinter

Natural looking without many of the drawbacks of timber

Easy installation system with invisible fixings

Extensive 25 year warranty



The latest addition to our decking collection is available in 4 colours and has a capped exterior protecting it from harmful UV rays, scratches and extreme weather. As with our other products, Linea is long lasting, low maintenance and sustainably produced using 95% recycled materials.




Each Linea deck board has its own distinct character through a unique colour streaking process that imitates natural timber and creates a truly individualised aesthetic.



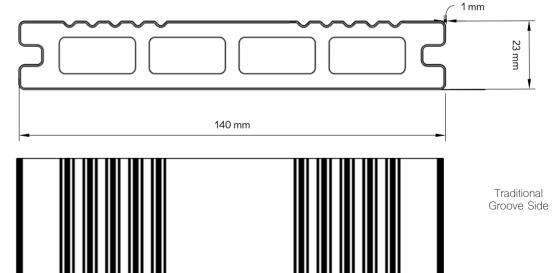
Linea decking offers a capped board with a traditional groove pattern to one side and a modern straight grain to the other for a choice between a classic or a more streamlined aesthetic.



Linea decking board dimensions



Straight Grain Side



#### LINEA COMPOSITE DECKING

Dual sided boards, traditional groove on one side, straight grain on the other.

Onyx 23mm x 140mm x 3600mm



#### Slate

23mm x 140mm x 3600mm



Granite

23mm x 140mm x 3600mm



#### Umber

23mm x 140mm x 3600mm



**UMBER** Linea Composite Decking



#### LINEA COMPOSITE DECKING



Angle Trim 40mm x 40mm x 3600mm



Flat Fascia Trim 15mm x 150mm x 3600mm



Solid Edge Trim 23mm x 140mm x 3600mm



Hidden Screws & Composite Plugs



Hidden T- Clip Fixings 250pcs, incl screws & 1 drill bit



Locking Clip Fixings 50pcs, incl screws



Start/Finish Clips 50pcs



Colour Coded Screws 63mm/40mm





Low price point

Environmentally conscious design using 95% ethically sourced materials

Durable capping for UV and stain resistance

Low maintenance - no need to paint, stain or seal

Does not rot, warp or splinter

Natural looking without many of the drawbacks of timber

Easy installation system with invisible fixings

29



Similar to our Forma range, our Grande decking boards are made up of 95% recycled material and uses advanced co-extrusion technology which generates an externally durable outer layer.

As the name suggests, the Grande board is 50% wider than a standard decking board at 225mm – for an elegant and contemporary look – which has the added benefit of being quicker to fit.

DOVETAIL Grande Composite Decking

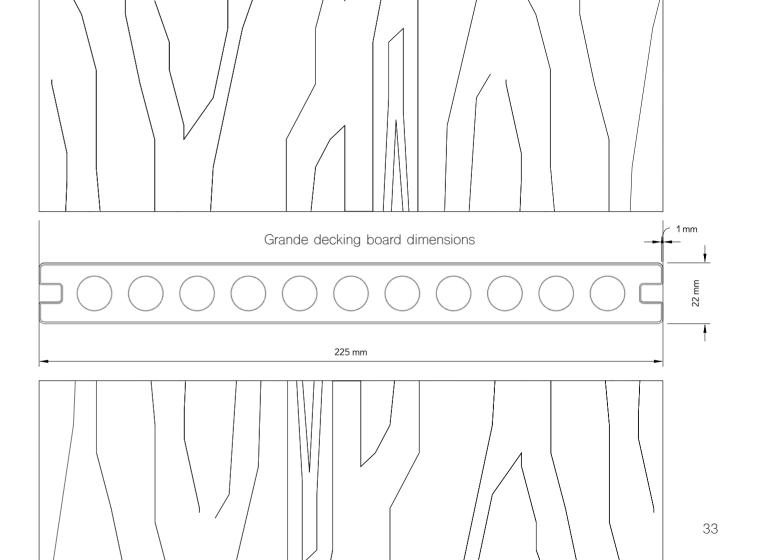




Our capped technology and advanced brushing techniques create a composite decking board with exceptional anti-slip values, is UV stable and comes with a 25 year guarantee.

Grande is dual sided with the warm light grey Dovetail colour on one side and beige coloured Chateau on the other. Each side has a natural looking woodgrain finish.





#### GRANDE COMPOSITE DECKING

#### Chateau

22mm x 225mm x 3600mm





#### Dovetail 22mm x 225mm x 3600mm





#### GRANDE COMPOSITE DECKING ACCESSORIES

Angle Trim

50mm x 50mm x 3000mm



Flat Fascia Trim

15mm x 150mm x 3000mm



Solid Edge Board

22mm x 225mm x 3600mm



Composite Plugs &

Hidden T- Clip Fixings 250pcs, incl screws & 1 drill bit



Locking Clip Fixings

50pcs, incl screws



Start/Finish Clips Colour Coded Screws









MIDNIGHT Forma Composite Panel Cladding Ecoscape Forma® composite panel cladding is a long lasting, low maintenance alternative to timber that can be used on various exterior projects; from home renovation to new build apartments, sunrooms or contemporary garden rooms.

Our cladding is made up of recycled high density polyethylene plastic and reclaimed wood fibres. With a durable polymer outer shell encapsulating the board, it forms an impermeable layer that offers protection from scratching and fading.

ARGENT Forma Composite Panel Cladding





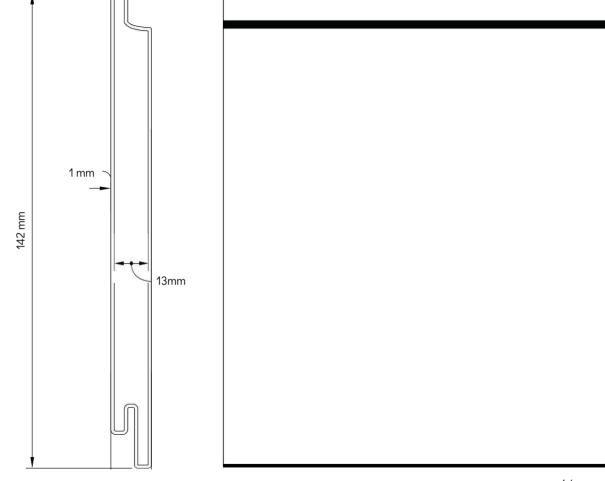
Our tongue and groove capped cladding profiles are available in six colours, utilise a hidden fixing system and have a choice of six finishing trims.







Panel cladding board dimensions



SILVER BIRCH Forma Composite Panel Cladding

#### FORMA® COMPOSITE PANEL CLADDING



Havana

13mm x 142mm x 3600mm Finished face 134mm







Spiced Oak 13mm x 142mm x 3600mm Finished face 134mm



42



Silver Birch 13mm x 142mm x 3600mm Finished face 134mm







Flint 13mm x 142mm x 3600mm Finished face 134mm



MIDNIGHT

Forma Composite Panel Cladding



Midnight

Argent

13mm x 142mm x 3600mm Finished face 134mm











#### FORMA® COMPOSITE PANEL CLADDING TRIMS & ACCESSORIES

F Shape End Trim 47mm x 47mm x 3600mm Finished face 25mm x 47mm



External Corner Trim
58mm x 58mm x 3600mm
Finished face 40mm x 40mm



Angle Trim 40mm x 40mm x 3000mm 8mm trim thickness



Joint Trim 24mm x 79mm x 3600mm Finished face 40mm



Internal Corner Trim 72mm x 72mm x 3600mm Finished face 24mm x 24mm



Finishing Board 15mm x 80mm x 3600mm



Panel Reveal Trim 47mm x 160mm x 3600mm Finished face 25mm x 160mm



Aluminium Cladding Clips 250pcs



Aluminium Starter Bar



Wood Screw For Cladding Clip



Plastic Pad 8mm x 18mm



Locking Screw For Cladding Clip 50pcs











SILVER BIRCH Forma Composite Slatted Cladding

Slatted cladding 20 mm board dimensions 120 mm

51

25 mm

#### FORMA® COMPOSITE SLATTED CLADDING



#### Midnight

25mm x 120mm x 2500mm 25mm x 120mm x 3600mm



Finished Face 112mm



**Spiced Oak** 25mm x 120mm x 2500mm 25mm x 120mm x 3600mm



Finished Face 112mm



Silver Birch

25mm x 120mm x 2500mm 25mm x 120mm x 3600mm



Finished Face 112mm

Argent

25mm x 120mm x 2500mm 25mm x 120mm x 3600mm



Light Oak

25mm x 120mm x 2500mm 25mm x 120mm x 3600mm




Natural Oak

25mm x 120mm x 2500mm 25mm x 120mm x 3600mm



Finished Face 112mm

Finished Face 112mm





#### FORMA® COMPOSITE SLATTED CLADDING TRIMS & ACCESSORIES

#### Slatted Corner Trim 45mm x 78mm x 3600mm Finished face 25mm x 25mm



Slatted End Trim 54mm x 75mm x 3600mm Finished face 25mm x 54mm



Finishing Board 15mm x 80mm x 3600mm



Angle Trim 40mm x 40mm x 3000mm 8mm trim thickness



Aluminium Cladding Clips Aluminium Starter Bar 250pcs



3000mm

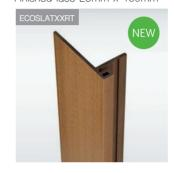
Wood Screw For Cladding Clip



Locking Screw For Cladding Clip 50pcs



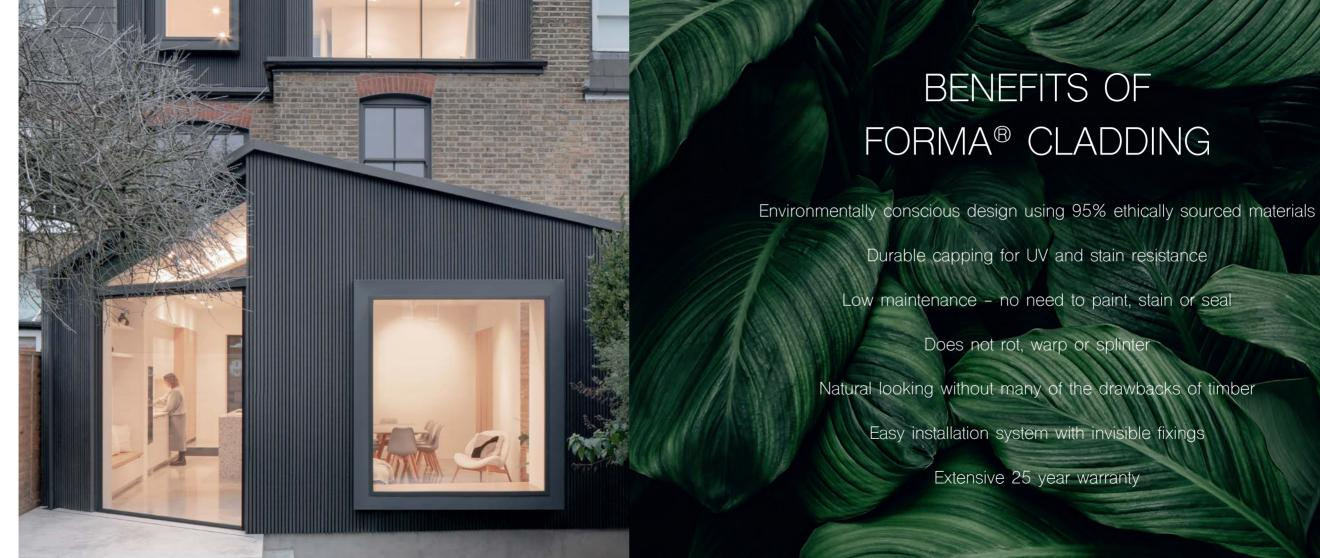
Slatted Reveal Trim 75mm x 160mm x 3600mm Finished face 25mm x 160mm



Plastic Pad 8mm x 18mm







MIDNIGHT Forma Composite Slatted Cladding



Ecoscape's range of composite fencing and gates are an innovative modular WPC profile which stack to create any desired height. This creates a bespoke long lasting, low maintenance alternative to timber fence panels.

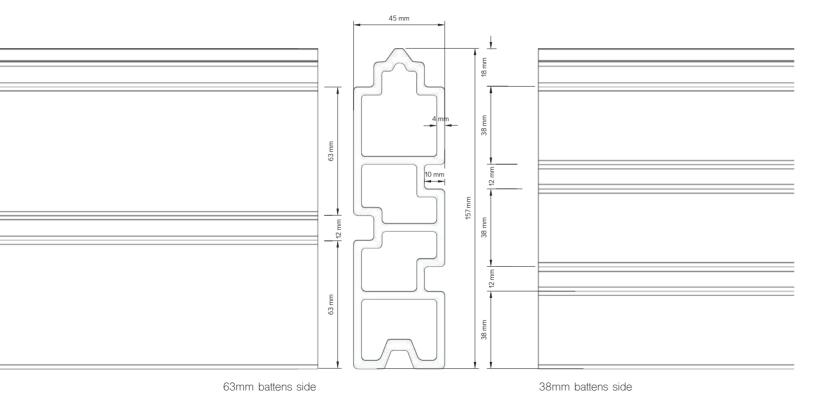
Fence boards can either be retrofitted between existing fence posts or can be utilised in the fully composite post system; the perfect way to transform any garden into in to a luxury space.

This versatile system offers flexibility and style but also maintains the same environmentally friendly ethos as our other composite ranges and is made up of the same high quality recycled HDPE plastic and reclaimed wood fibres.

CHARCOAL Clarity Composite Fencing & Gate

#### Fence board dimensions

Dual surface boards with 3 x 38mm battens on one side and 2 x 63mm battens on the other.



#### CLARITY® COMPOSITE FENCE BOARDS



#### Walnut

45mm x 157mm x 1830mm







NOTE: Lighter Clarity boards will show greater colour settling due to smaller quantities of dye and greater UV exposure to the natural wood fibres. After 3 months of UV exposure colour remains consistent.

#### Graphite

45mm x 157mm x 1830mm





#### Charcoal

45mm x 157mm x 1830mm





#### CLARITY® COMPOSITE FENCE COMPONENTS

Top Board 45mm x 139mm x 1830mm



End Post 125mm x 125mm x 1940/3000mm



Inter Post 125mm x 125mm x 1940/3000mm



Corner Post 125mm x 125mm x 1940/3000mm



Aluminium Bottom Rail 45mm x 52mm x 1830mm



Black Steel Fence Base Plate
with Fixing Bolts & Caps

125mm x 190mm x 900mm

Steel Post Insert
55mm x 55mm x 5



Plastic Holder / Security Clip
Aluminium bottom rail support (pair)

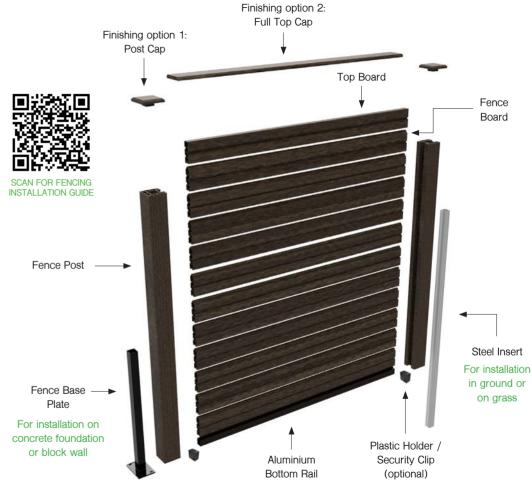


Post Cap 23mm x 145mm x 145mm



Full Top Cap 23mm x 145mm x 4000mm





63

#### CLARITY ® COMPOSITE GATES

"4ft" Charcoal/Graphite/Walnut 52mm x 900mm x 1220mm



"5ft" Charcoal/Graphite/Walnut 52mm x 900mm x 1520mm



"6ft" Charcoal/Graphite/Walnut 52mm x 900mm x 1820mm



OUR COMPOSITE GATES VIDEO

Our preassembled gates come with a black powder coated aluminium frame and are fitted with high quality hinges, handle and lock, ready to hang onto Ecoscape fence posts or equivalent. The gates are dual sided with 63mm battens on one side and 38mm battens on the other.

# BENEFITS OF COMPOSITE FENCING & GATES

Modular system allowing for multiple design options.

3 Natural colours with matching gates in 4ft, 5ft & 6ft

Environmentally conscious design using 95% ethically sourced materials

Suitable for new project or retrofit between existing concrete posts

Quick and easy installation system

Strong and durable, storm resistant, 45mm thick boards

Extensive 20 year warranty




## VITRA - Stainless Steel with Glass Brushed finish, available base fixed or side fixed



#### U Channel - Aluminium with Glass

Satin anodised finish, various installation options available





MODA - Aluminium with Glass

Satin anodised finish, available base fixed or side fixed



#### BALUSTRADE SYSTEMS

#### CLARITY® - Composite Balustrade

Available in the 5 Clarity colours





CORDA - S/S with Wire
Brushed finish




Titan - S/S with Glass Various finishes available





Juliette Balcony

Available in a range of finishes and installation options



liteRAIL Aluminium
Black finish, 1000m height






#### forzaRAIL Galvanized Steel

Textured black finish, 1100mm height





69



All of our decking and paving pedestals are made in Italy from 100% recycled polypropylene with anti-noise rubber coated heads, using advanced electric injection presses which release no emissions or waste oil.

The four ranges of pedestal include King, Queen, Junior & Lord and are beautifully boxed in our 100% FSC® packaging. The range comes with a 15 year limited warranty and 40+ year design life. We have 10 European registered patents, with our technology being unique to the market.

Across the four ranges you have the choice of self-levelling base supports, self-levelling heads and fixed supports, complete with a range of tools and ancillaries to cater for most laying issues and needs.

For technical information visit www.ecoscape.co.uk

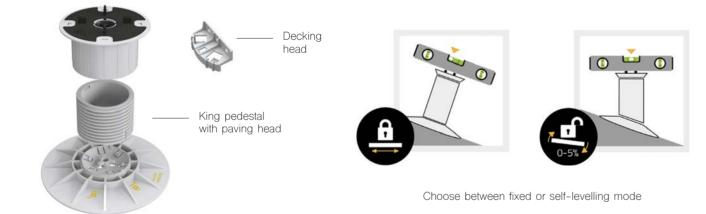
"The market's only recycled polypropelene support with a load capacity exceeding 1800kg"



K5 Paving Pedestals

#### KING PEDESTALS

This revolutionary patented pedestal is adjustable in height and allows the installer to choose between fixed or self-levelling base, just by twisting the converter located under the tower. The self-levelling base allows for maximum accuracy of adjustment and this additional function can correct level differences up to 5% of the surface.



All of our pedestals are made up of 100% recycled high-quality polypropylene to create a sustainable and durable reinforced base and impact resistant screw. The King pedestal is the market's only recycled polypropylene support with a load capacity exceeding 1800kg.

#### KING PEDESTALS

#### **Decking Pedestal**

K1 30mm - K15 1089mm height





Paving Pedestal K1 30mm - K15 1089mm height





## King Pedestal Sizes Decking/Paving


| Composition              | Height      |
|--------------------------|-------------|
| P1 King Extension        | 113mm       |
| K1                       | 30mm-41mm   |
| K2                       | 41mm-63mm   |
| K3                       | 63mm-95mm   |
| K4                       | 95mm-152mm  |
| K5                       | 152mm-209mm |
| <b>K6</b> (K4 + P1)      | 159mm-272mm |
| <b>K7</b> (K5 + P1)      | 216mm-329mm |
| K8 (K4 + P1 + P1)        | 224mm-380mm |
| <b>K9</b> (K5 + P1 + P1) | 280mm-436mm |
| K10 (K5 + P1 + P1 + P1)  | 340mm-545mm |

Can be stacked all the way to K15



P1 King Extension, 113mm height, allowing King pedestals to reach heights of 1500mm+.

#### QUEEN PEDESTALS



Queen is a reliable and durable raised floor support that is adjustable in height, with a fixed head. Ideal for multi-level renovations and projects that require operating at low heights. The Queen's minimum elevation height is just 21mm, through to 1000mm+.



With the application of a simple component between the screw and head, the Queen Plus attachment offers the option of self-levelling at the head to correct slopes of up to 5%. This transitions the Queen pedestal from fixed to a simple and practical self-levelling support.

#### QUEEN PEDESTALS

#### Decking Pedestal

Q1 21mm - Q15 1224mm height





## Paving Pedestal Q1 21mm - Q15 1224mm height





## Queen Pedestal Sizes Decking/Paving

| Composition                    | Height        |
|--------------------------------|---------------|
| QTS Queen Short Extension      | 23mm-30mm     |
| QTL Queen Long Extension       | 64mm-110mm    |
| QUEEN PLUS Self-levelling head | 7mm           |
| Q1                             | 21mm - 30mm   |
| Q2                             | 29mm - 44mm   |
| Q3                             | 43mm - 72mm   |
| Q4                             | 70mm - 126mm  |
| Q5                             | 124mm - 234mm |
| QP1 (Q1 + QUEEN PLUS)          | 28mm - 37mm   |
| QP2 (Q2 + QUEEN PLUS)          | 36mm - 51mm   |
| QP3 (Q3 + QUEEN PLUS)          | 50mm - 79mm   |
| QP4 (Q4 + QUEEN PLUS)          | 77mm - 133mm  |
| QP5 (Q5 + QUEEN PLUS)          | 131mm - 241mm |

Can be stacked all the way to Q15/QP15




QUEEN PLUS
Attachment



QTS Queen Tower Short Extension



#### JUNIOR PEDESTALS



Junior Paving Pedestal
J1 12mm - J3 30mm height





Junior is an extremely low 12mm to 30mm support with a self-levelling head and functions without additional extensions. The movement of the screw runs between the head and the base which allows easy levelling of the floor and capable of adjusting slopes of up to 1.5%.

Junior Pedestal Sizes
Suitable for paving systems only

| Composition | Height      |
|-------------|-------------|
| J1          | 12mm - 18mm |
| J2          | 18mm - 24mm |
| J3          | 24mm - 30mm |

#### LORD MODULAR CRADLES



Lord Paving Cradle 8mm height + 4mm height extension





Lord cradles are fixed at 8mm and can be heightened by increments of 4mm when adding the Lord extension beneath the support. Lord is an effective solution in minor adjustment renovations and in all projects where very low heights are required.

#### Lord Sizes

Suitable for paving systems only

| Composition | Height |
|-------------|--------|
| Lord        | 8mm    |
| Extension   | 4mm    |

Stack up to 3 extensions.

## FORTE TIMBER FREE SUBSTRUCTURES

Using only the highest grade 100% recycled plastics we produce extremely strong and durable plastic joists/battens as an alternative to using a timber substructure. With profiles suitable for both decking and cladding these solutions are especially beneficial in the damp British climate where timber can be compromised in a matter of a few years.

We also offer a recycled aluminium support system. Extremely light weight and durable – aluminium does not warp, shrink, swell like timber and remains perfectly straight throughout its 80+ year lifespan. The recycling process only takes up 5% of the energy used during its manufacturing and the quality of recycle aluminium is the same as that of new.







#### FORTE TIMBER FREE JOISTS, BATTENS & ACCESSORIES

Plastic Decking Joist 50mm x 50mm x 2400mm



Plastic Decking Joist 50mm x 125mm x 3000mm



Plastic Decking Post 100mm x 100mm x 3000mm



Plastic Cladding Battens

25mm x 50mm x 3000mm

Aluminium Joist



Aluminium Joist 25mm x 70mm x 2000mm



Cladding/Decking Tape 54/100mm width, 20m length



Our weatherproof Cladding/ Decking Tape preserves your timber cladding or decking frame to match the lifespan of our composite boards.

Made from recycled plastic, the tape is respositionable, self-seals, comes with a 25 year warranty and can even be applied to damp timber or below freezing temperatures.



Our new outdoor kitchen range is made from powder coated aluminium and poly wood and is available in 4 colour schemes that will complement any garden style. This modular range consists of a versatile sink unit and a set of 3 units with a trolley, a cabinet and a worktop, all with convenient under counter shelving and storage. Each piece functions independently, allowing users to customise the layout of their outdoor cooking space. All units come with a grey weatherproof cover.







in Dark beige woodgrain & RAL 7006



OAK

OAK
Oak effect woodgrain Lig
& RAL 7021

COTTON

Light beige woodgrain & RAL 9002

## SET OF 3 UNITS



#### Sink Unit

Including a high quality stainless steel sink and a single lever black tap.

H:95cm x W:127cm x D:53cm



#### Worktop

With built in ice bucket & towel rai and hooks on the side

H:91cm x W:146cm x D:50cm



## Cabinet With cupboard doors & gold effect knobs

H:91cm x W:70cm x D:50cm



Trolley
With bottle holders,
wheels & handle

H:91cm x W:84cm x D:50cm

#### OUTDOOR KITCHEN UNITS

Sink Unit - Smoke

Incl. sink & tap



Set of 3 Units - Smoke

Worktop unit with ice bucket (1), Cabinet (2) & Trolley (3)



Sink Unit - Oak

Incl. sink & tap



Set of 3 Units - Oak

Worktop unit with ice bucket (1), Cabinet (2) & Trolley (3)



Sink Unit - Taupe

Incl. sink & tap



Set of 3 Units - Taupe

Worktop unit with ice bucket (1), Cabinet (2) & Trolley (3)



Sink Unit - Cotton


Incl. sink & tap



Set of 3 Units - Cotton

Worktop unit with ice bucket (1), Cabinet (2) & Trolley (3)





Hide your bins away with our discreet galvanised steel units. Available with a spring opening lid with a hook to lift the bin lid, or a planter top. Both options include stainless steel handles with a hidden lock. magnets for door closure and holes on both sides to connect multiple units together. Available in two colour options, sold in singles or doubles.





CHARCOAL & WOODGRAIN Double bin storage with planter top

#### BIN STORAGE WITH PLANTER TOP-





The planter roof offers the perfect opportunity to enhance your outdoor area. The chain mechanism enables effortless tipping of the waste without removing it from storage.

to add some greenery bin, facilitating disposal



Magnets to hold doors in place

· Stainless steel door handles with

 Suitable for 60L, 120L & 240L wheelie bins.



DIMENSIONS

FEATURES:

Sturdy and durable

galvanised steel

hidden locks

Weatherproof & corrosion free

· Body made of powdercoated

Option of Charcoal finish (RAL7021) or

Charcoal with woodgrain effect doors

Single bin with planter:

W:68cm x D:80cm x H:124cm

Double bin with planter:

W:132cm x D:80cm x H:124cm

Single bin with lid:

W:68cm x D:80cm x H:116cm

Double bin with lid:

W:132cm x D80cm x H:116cm

#### **BIN STORAGE**

## Single Bin Storage with lid opening Charcoal



Single Bin Storage with planter top Charcoal



Double Bin Storage with lid opening



Double Bin Storage with planter top



Single Bin Storage with lid opening

Charcoal & woodgrain effect



Single Bin Storage with planter top

Charcoal & woodgrain effect



Double Bin Storage with lid opening

Charcoal & woodgrain effect



Double Bin Storage with planter top

Charcoal & woodgrain effect



## ACCESS OUR ONLINE RESOURCES

Scan the QR codes with the camera on your mobile device to view our pdf guides and videos.



DECKING GUIDE



PANEL CLADDING GUIDE



SLATTED CLADDING GUIDE



FENCING GUIDE



GATES GUIDE



HELPFUL VIDEOS



SKETCHUP 3D WAREHOUSE

